Development And Evaluation Of A Vegetable Drink Based On Rice Milk, Quinoa And Passion Fruit Pulp

Vitória Alves Campos¹, Lorena Limão Vieira Dos Santos², Sérgio Luis Melo Viroli³, Delma Pereira Da Silva Bernardi⁴

¹(Student, Food Technology, Federal Institute Of Education, Science And Technology Of Tocantins, Brazil) ²(Teacher Ph.D., Food Technology, Federal Institute Of Education, Science And Technology Of Tocantins, Brazil) ³(Teacher Msc, Degree In Chemistry, Federal Institute Of Education, Science And Technology Of Tocantins, Brazil) ⁴(Msc, Food Technologist, Brazil)

Abstract:

A portion of the Brazilian population has an inability to digest, metabolize, or absorb food or some of its nutrients. Lactose intolerance is a disorder that occurs at all ages. Lactose-free products are a necessity to meet the needs of individuals who suffer from this disorder. Due to the demand for lactose-free foods, a plantbased beverage based on rice milk, autora, and flavored with passion fruit was developed as a nutritional beverage option. Formulations (F1, F2, and F3) were developed by varying the amounts of rice and quinoa and fixing the amounts of passion fruit pulp, water, and sucrose. The physicochemical analysis followed the physicochemical methods for food analysis of the Adolfo Lutz Institute and the microbiological analysis followed the Manual of Methods for Microbiological Analysis of Foods. In order to verify whether there were significant differences, the ANOVA analysis of variance was applied using the SISVAR program version 5.6. The Principal Component Analysis (PCA) was performed with the PAST software. The plant-based beverage made from rice milk, quinoa and passion fruit pulp had a low lipid index and low ash concentration, an acidic pH and 4.01% of the daily protein intake required for individuals aged 4 to 8 years. It was produced naturally, without stabilizers, thickeners or industrial emulsifiers. Its production could be a feasible technological possibility for small manufacturers. The rice and quinoa beverage flavored with passion fruit pulp could be a viable alternative for people seeking a balanced, nutritious diet or for people who are lactose intolerant or allergic to animal milk or soy proteins.

Key Word: Lactose intolerance; Nutrition; Functional beverage; Food allergy.

Date of Submission: 03-12-2024

Date of Acceptance: 13-12-2024

I. Introduction

Children and adults suffer from nutritional problems such as allergies and food intolerances. It is estimated that 44% of the Brazilian population has some type of food intolerance [1]. These immunological disorders negatively impact the quality of life of those who suffer from them. Individuals with intolerance are unable to digest, metabolize, or absorb food or some of its nutrients. It is caused by the absence of a specific enzyme to process a certain nutrient [2]. Lactose is the disaccharide present in mammalian milk and its derivatives that is hydrolyzed by the enzyme lactase, producing two monosaccharides, glucose and galactose [3]. It is widely used in the production of various products such as mayonnaise, jelly, ice cream, and canned food [4].

Lactose intolerance is the difficulty in digesting or absorbing lactose due to the inability of the enzyme lactase to hydrolyze this disaccharide [5]. The receptivity of milk and its derivatives in organisms that have this enzyme deficiency can change depending on the level of their intolerance [6]. Lactose in absorption is a disorder that occurs at all ages, with primary intolerance being the most common in adults, presenting gas, diarrhea, abdominal pain and distension, and flatulence as symptoms [7]. Lactose-free products are a necessity to serve individuals who suffer from this disorder [9].

According to [10], it is necessary to develop methodologies to replace milk of animal origin with vegetable beverages extracted from oilseeds as infant food supplements for children with lactose intolerance. As an alternative to cow's milk, the lactose intolerant population has been using beverages extracted from legumes, oilseeds or cereals [11]. Vegetable milks, vegetable extracts or vegetable beverages are innovations developed by the food industry to meet the demand of individuals with restrictions on animal milk and its derivatives [12]. Vegetable beverages can be obtained from vegetable matrices, oilseeds, cereals, pseudocereals, legumes and fruits through maceration in aqueous solution, filtration, homogenization and heat treatment of the vegetable

base with sensory, nutritional attributes and composition very different from milk of animal origin [13]. Rice and soy extracts are commercially viable [14].

Euromonitor International reports that 90% of vegetable beverages sold in the Brazilian market are soy-based [15]. Soybean vegetable extracts, widely used in the industry, have several occurrences of food allergies due to several proteins that cause this nutritional disorder [16] and unpleasant taste properties due to the enzymatic action of lipoxygenase, making it necessary to mix rice extract to make it palatable [17]. Rice extract has a sweet and mild flavor, starch and low protein, lipid, fiber and mineral content, which depending on the region, cultivation, type of grain and processing can vary in nutrient concentrations [18]. Several varieties of rice have a concentration of phenolic compounds ranging from 72.45mg to 120.13mg and high antioxidant activity [19].

Rice milk is considered a healthy drink that is related to several advantages that benefit the consumer's health and its nutritional composition [20]. It is an alternative to cow's and soy milk for individuals with lactose intolerance and allergies [21]. Rice milk is a sweet-tasting and highly digestible drink with low production costs, requiring lipid and protein supplements to be used as food for children [22]. The minerals iron, zinc, calcium and magnesium, found in rice, have greater bioavailability, being absorbed more than those found in animal milk [23].

Quinoa is a monocotyledonous pseudo-cereal of Andean origin that does not belong to the cereals (dicotyledons), but they are nutritionally similar. [24]. It is a grain that is little consumed by most Brazilians who are unaware of its nutritional advantages. It has considerable amounts of proteins, vitamins, lipids, essential amino acids, fiber, flavonoids, polyphenols, and phytosterols that provide numerous health benefits [25]. Quinoa is also rich in phosphorus and vitamins E and B complex, and has higher levels of iron and calcium than corn, rice, oats and wheat [26]. Quinoa has a high percentage of protein compared to traditional cereals and high nutritional value [27]. It can be included in the diet of people with celiac disease, aiding in child development and preventing chronic diseases due to the presence of the essential amino acid histamine [28]. The water-soluble extract of quinoa must be produced by immersing the grains in water for a long period, then grinding, filtering and homogenizing [29].

In view of the demand for lactose-free and allergy-causing foods, which are diverse and unavailable in the consumer market, a plant-based drink based on rice milk supplemented with quinoa and flavored with passion fruit was developed as a nutritional drink option.

II. Material And Methods

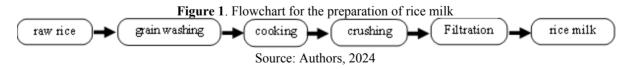
The rice milk was extracted, the quinoa processed and the vegetable drink developed in the Industrial Kitchen and Food Laboratory of the Federal Institute of Education, Science and Technology of Tocantins - IFTO: Paraíso do Tocantins campus. The ingredients - passion fruit pulp, agar gum, rice in natura, quinoa and probiotic milk culture - used in the processing, extraction and preparation were purchased from local businesses in the city of Paraíso do Tocantins.

Hygienization of utensils

All the utensils used were sanitized and disinfected in boiling water for 20 minutes.

Making the rice milk

Rice milk was prepared according to the methodology adapted from [30], using fresh rice and boiling water. Flowchart 1 shows the steps involved in preparing rice milk.



Preparation of the pulp

Passion fruit pulp was purchased in 100-gram packages, within the expiry date, from the shops in the city of Paraíso do Tocantins. The pulp samples were packed in thermal boxes at a temperature of 4 °C and transported immediately to the Industrial Kitchen of the IFTO Paraíso do Tocantins campus, where they will remain frozen at -18 °C until they are used in the process of making the vegetable drink. The fruit pulps were thawed at room temperature, 25 °C, homogenized in an industrial blender and added to the vegetable drink produced.

Preparation of the quinoa extract.

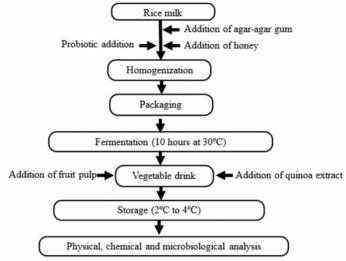
The extracts were prepared according to the adapted methodology proposed [10]. The grains were

boiled for 20 minutes in a 0.25% sodium bicarbonate solution. After cooking, the grains were washed and disintegrated with water at boiling temperature using an industrial disintegrator. The resulting dispersion was filtered and stored under refrigeration at 4 °C in glass jars with lids until it was incorporated into the fermented milk produced.

Production of vegetable drink with rice milk, quinoa and fruit.

The production of the vegetable drink with rice milk used the methodology adapted from [30]. Rice milk, agar-agar gum and the probiotics Lactobacillus acidophilus, Bifidobacterium and Streptococcus thermophilus were used to make the drink. Flowchart 2 shows the production stages of the vegetable drink.

Figure 2. Stages in the production of vegetable drinks with rice milk, quinoa and fruit.



Source: Adapted from Brandão et al., 2021

Vegetable drink formulations

Three (3) formulations were made (F1, F2 and F3) varying the amounts of rice and quinoa. Table 1 shows the proportions of the ingredients used for the formulations evaluated in this study.

Ingredients (%)	FBV1	FBVF2	FBV3	
Rice extract (%)	20	15	10	
Quinoa extract (%)	10	15	20	
Fruit pulp (%)	20	20	20	
Sucrose (%)	20	20	20	
Water (%)	30	30	30	

Table 1. Variations in the proportions of rice and quinoa in the vegetable drink produced.

Source: Authors, 2024

To prepare the drink, the rice and quinoa extracts and the other ingredients were blended in a blender for 5 minutes. The drink was pasteurized at 75 °C for 15 minutes, filled into glass jars with metal lids, previously sterilized in an autoclave at 121 °C for 30 minutes, and kept refrigerated at a temperature of 4 ± 1 °C.

Physical-chemical analysis.

The physicochemical characteristics:

Carbohydrates: by oxidation-reduction titration [31];

Ash by the waste incineration method [31];

Total fats by the Soxhlet method [31];

Hydrogen potential (pH): direct reading on a digital potentiometer [31];

Proteins by the Kdjedahl method [31];

Moisture by the oven drying method at 105 °C for 4 h [31];

were carried out in triplicate at the Food Analysis Laboratory of the IFTO: Paraíso do Tocantins campus, following the physicochemical methods for food analysis of the Adolfo Lutz Institute [31] and the Official Methods of Analysis of the Analytical Chemistry Association [32].

Microbiological analysis.

Determinations of coliforms at 45 °C (*Escherichia coli*) and *Salmonella* sp. were carried out according to the methodology of [33] and the results were compared with the Normative Instruction - IN no. 161, of July 1, 2022 of the National Health Surveillance Agency - ANVISA [34].

Statistical analysis

In order to check whether there was a significant difference between the results, ANOVA analysis of variance was applied and Tukey's test was applied between the means of the response variables at a 5% significance level, using the SISVAR program version 5.6 [35]. Principal Component Analysis (PCA) assessed the interrelationship between the data and the treatments according to similarity. The PCA analysis was carried out using the PAST software [36].

III. Results And Discussion

The results of the physical-chemical parameters total carbohydrates, ash, lipids, hydrogenionic potential (pH), proteins, total soluble solids and moisture analyzed in the three drink formulations with different proportions of rice and quinoa extract are shown in Table 2.

Table 2. Physico-chemical anal	vsis of the vegetable drink forn	nulations (FBV) made fro	om rice milk and guinoa.

Physical-chemical parameters	FBV1	FBV2	FBV3
Total carbohydrates (%)	$11,638^{\circ} \pm 0,100$	11,375 ^B ± 0,220	$11,356^{A} \pm 0,100$
Ash (%)	0,360 ^A ±0,010	$0,440^{A} \pm 0,010$	$0,560^{A} \pm 0,020$
Lipids (%)	0,390 ^A ±0,010	$0,460^{\text{B}} \pm 0,100$	$0,520^{\circ} \pm 0,010$
pH	3,890 ^A ±0,380	3,933 ^B ± 0,240	$4,026^{\circ} \pm 0,430$
Proteins (%)	0,705 ^A ± 0,000	$0,766^{\text{B}} \pm 0,060$	$0,816^{\circ} \pm 0,070$
Moisture (%)	87,532 ^A ± 0,090	87,719 ^A ± 0,210	87,839 ^A ± 0,120

Different letters on the same line indicate a significant difference (p < 0.05) Source: Authors, 2024

There were significant differences (p < 0.05) between the treatments analyzed. These differences may be associated with an increase in the amount and capacity of quinoa grains to absorb water during the hydration time. A study carried out by [37] showed that 100 grams of quinoa absorbed 71 grams of water in 2 hours of hydration.

The FBV1 formulation had a higher percentage of carbohydrates than FVB2 and FVB3, as carbohydrates are the main constituent of the rice extract in these formulations. Research carried out by [38], who developed and characterized a chocolate drink based on water-soluble extracts of quinoa and rice, obtained carbohydrate contents of 16.58% \pm 0.042, 13.77% \pm 0.194 and 14.33% \pm 0.055 respectively for the three formulations produced.

With regard to the physicochemical analysis of ash and moisture, the three formulations did not differ significantly (p > 0.05). The ash and moisture contents found in this research are, respectively, above and below the values found by [39]. The research also showed higher ash and moisture values than those found by [38].

In terms of lipids, the FBV3 formulation showed the highest percentage. The progressive increase in quinoa extract may have contributed to the increase in lipid content in the FBV3 formulation. The lipid content found by [40] when preparing and characterizing a fermented drink based on water-soluble quinoa extract with fruit pulp, was higher than that found in this research.

The FBV3 formulation showed the highest value for hydrogen potential. The water absorbed by the quinoa during the hydration process may have contributed to a reduction in acidity and consequently an increase in hydrogen potential. A pH above 4.5 in vacuum-stored drinks can lead to the development of *Clostridium botulinum* [41].

Among the three formulations presented, FBV3 had the highest protein content. The average protein content for FBV1, FBV2 and FBV3 is 0.762%. According to [42] and [43], protein intake can be calculated taking 19 grams as 100% of the daily requirement, so 100 grams of the drink produced in this study provided 4.01% of the daily protein requirement for individuals aged between 4 and 8 years.

The results of the microbiological analysis of the vegetable drink based on rice milk, quinoa and passion fruit pulp are shown in Table 3.

Table 3. Results of the microbiological analysis of vegetable drinks based on rice milk, quinoa and passion fruit pulp.

Escherichia coli (NMP.mL ⁻¹) < 3	Microorganisms	FBV1	FBV2	FBV3
Salmonella spp. (25 mL) Absence Absence Absence	Escherichia coli (NMP.mL ⁻¹)	< 3	< 3	< 3
	Salmonella spp. (25 mL)	Absence	Absence	Absence

Source: Authors, 2024

Due to the lack of Brazilian legislation for vegetable drinks based on rice milk, quinoa and passion fruit pulp, the results were compared with the microbiological parameters of juices and other "in natura" or reconstituted drinks recommended in IN No. 161/2022 [34]. According to the values shown in Table 3, the vegetable drink based on rice milk, quinoa and passion fruit pulp complied with the food safety and consumption conditions required by the legislation and posed no risk to consumer health. Carrying out microbiological research on chocolate vegetable drinks, [38] also found a result that complied with the legislation and posed no risk to consumer health. The good manufacturing practices used in the production of the vegetable drink contributed to safety and the absence of microbiological contamination.

Principal component analysis (PCA) was applied to better interpret the data and observe similarities or differences between the FBV1, FBV2 and FBV3 formulations based on their physicochemical characteristics, as shown in Table 2.

In this way, PCA projected the data into two more significant principal components with their respective eigenvalues, explained variance and accumulated variance (table 4).

Table 04. Principal components (PC), eigenvalues (eigenvalue) and percentage of explained variance

	PC	Eigenvalue	Variance explained		
	1	5.749	95.823%		
	2	0.251	4.177%		
L	Source: Authors, 2024				

Based on the results obtained by principal component analysis, the respective eigenvalues and percentages of variance, shown in Table 4, indicate that PC1 was responsible for 95.823% and PC2 for 4.177% of the variations in the data. The sum of principal components I and II adequately presented the variability between the samples [44].

The weights of the principal components CP1 and CP2 for the physical-chemical variables total carbohydrates, ash, lipids, pH, proteins and moisture are shown in Table 5.

Physical-chemical parameters	CP1	CP2			
Total carbohydrates (%)	0.41208	0.30753			
Ash (%)	-0.38521	0.76551			
Lipids (%)	0.41693	-0.048126			
pH	0.41701	0.028106			
Proteins (%) 0.40081 0.55205					
Moisture (%)	0.41645	-0.10749			

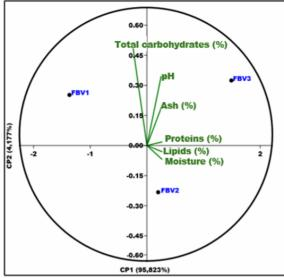
 Table 5 - Highest values in bold of the components for the variables analyzed

Source: Authors, 2024

According to the data shown in Table 5, the first principal component (CP1) has greater weight for the variables total carbohydrates (%), lipids (%), pH and Moisture (%) and the principal component (CP2) has greater weight for the variables ash (%) and protein (%).

Graph 01 shows the main components (CP1) and (CP2), displaying their respective weights, making it possible to visualize the main groupings in the set of variables.

Figure 01. Graph of the principal component analysis for the collection points and physical-chemical parameters.



Source: Authors, 2024

CP measurements are interpreted according to the correlations between each parameter and each principal component, so measurements close to each other are positively correlated, measurements 180° apart are negatively correlated, while if they are 90° apart they are independent.

Graph 1 (Figure 01) shows that the formulations FBV2 and FBV3 are related to the main component CP1 and FBV1 to the main component CP2. pH, ash, and proteins had a great influence on the characterization of CP2, being negatively correlated with total carbohydrates, lipids, and moisture.

The FBV1 formulation had a higher carbohydrate content and a lower ash, lipid, pH, protein and moisture content than the FBV3 formulation. The FBV2 formulation showed intermediate percentage values between FBV1 and FBV3. The formulation FBV3 had the highest levels of ash, lipids, pH, protein and moisture.

IV. Conclusion

The plant-based drink made from rice milk, quinoa and passion fruit pulp demonstrated low lipid index and low ash concentration, acidic pH, excess moisture and 4.01% of the daily protein intake required for individuals aged 4 to 8 years. It is produced naturally, without stabilizers, thickeners and industrial emulsifiers. Its production may be an executable technological possibility for small manufacturers. The rice and quinoa drink flavored with passion fruit pulp may be a viable alternative for people seeking a nutritious, balanced diet, who are lactose intolerant or allergic to animal milk or soy proteins.

References

- Moraes LVS, Matos JA, Silva VMB, Silva. Brasil A. Intolerância E Alergia Alimentar Na Região Metropolitana De Belém PA. Research, Society And Development, V. 11, N. 10, E209111032736, 1-8p. 2022. Available In: Http://Dx.Doi.Org/1033448/Rsd-V11i10.32736. Access In: 10 Jan. 2024
- [2] Mahan KL, Raymond JL (2018). Krause Alimentos, Nutrição E Dietoterapia. (2018) [Tradução Verônica Mannarino, Andréa Favano]. - 14. Ed. - Rio De Janeiro: Elsevier
- [3] Pinto APR, Mello EDD (2019). Alergia Alimentar Ao Trigo. International Journal Of Nutrology. Vol. 12, N. 1, P. 13-17. Available In: Https://Doi.Org/10.1055/S-0039-1693674. Access In: 20 Jan.2023
- [4] Marques JDA, Cunha TGB, Moura RM De M, Moura RTA (2016). Consumo De Cálcio Em Pacientes Adultos Com Intolerância A Lactose Avaliados Na Clínica De Nutrição Do Centro Universitário Tiradentes, Maceió-AL. Trabalho De Conclusão De Curso Centro Universitário Tiradentes - UNIT/ Alagoas. Available In: Https://Openrit.Grupotiradentes.Com/Xmlui/Bitstream/Handle/Set/2867/TCC%20ajustado%20
 - Para%20gravar%20no%20cd.Pdf?Sequence=1. Access In: 23 Mar. 2024
- [5] Lima AS De, Leite EA, Silva EIG, Mendes MLM, Messias CMB De O (2018). Formulação E Aceitação De Leite Fermentado Tipo Iogurte Sem Lactose À Base De Leite De Coco Com Frutas Regionais. Revista Saúde E Pesquisa, V. 11, N. 2, P. 239-248. Available
 - In: Http://Dx.Doi.Org/10.17765/1983-1870.2018v11n2p239-248. Access In: 15 Mar. 2024.
- [6] Branco M De SC, Dias NR, Fernandes LGR, Berro EC, Simioni PU. Classificação Da Intolerância À Lactose: Uma Visão Geral Sobre Causas E Tratamentos. Revista De Ciências Médicas, V. 26, N. 3, P. 117-125, 2017. Disponível Em: Http://Dx.Doi.Org/10.24220/2318-0897v26n3a3812. Access In: 15 Fev. 2024
- [7] Barbosa NE De A, Ferreira NC De J, Vieira TLE, Brito APSO, Garcia HCR (2019). Intolerância A Lactose: Revisão Sistemática. Research Medical Journal, 4, 0-0. 2020. Available In: Http://Dx.Doi.Org/10.4322/Prmj.2019.033 Access In: 11 Abr. 2024.
- [8] Alencar LAC (2016). Desenvolvimento De Queijo Caprino Condimentado Defumado. Monografía (Tecnólogo Em Laticínios) Instituto Federal De Sergipe, Nossa Senhor Da 1331 Glória, SE. Available In: Https://Repositorio.Ifs.Edu.Br/Biblioteca/Handle/123456789/225

Access In: 2 Mar. 2024

- [9] Felberg I, Deliza R, Gonçalves EB, Antoniassi R, Freitas SC, Cabral LC (2004). Bebida Mista De Extrato De Soja Integral E Castanha-Do-Brasil: Caracterização Físico-Química, Nutricional E Aceitabilidade Do Consumidor. Alim.Nutr. Araraquara, V. 15, N. 2, P. 163-174. Available In: Https://Ainfo.Cnptia.Embrapa.Br/Digital/Bitstream/Item/213333/1/Bebida-Mista-De-Extra Trato-De-Soja-Integral.Pdf. Access Em 21 Fev. 2024
- [10] Solorzano JL (2011). Bebida À Base De Quinoa Real E Leite De Coco Desenvolvimento, Caracterização Físico-Química, Análise Microbiológica E Aceitabilidade. Trabalho De Conclusão De Curso (Graduação Em Nutrição). Centro Universitário De Brasília – Uniceub. Brasília. Available In: Https://Repositorio.Uniceub.Br/Jspui/Handle/235/7248. Access In: 13 Jan.2024
- [11] Cordova AG De. Consumo De Bebidas Vegetais No Brasil: Análise Da Percepção Do Consumidor, Pelo Uso De Word Association (2019). 49 F. TCC (Graduação) - Curso De Engenharia De Alimentos, Universidade Federal De Santa Catarina, Florianópolis, 2019.
- [12] Mäkinen OE, Wanhalinna V, Zannini E, Arendt EK (2016). Foods For Special Dietary Needs: Non-Dairy Plant-Based Milk Substitutes And Fermented Dairy-Type Products. Critical Reviews In Food Science And Nutrition, V. 56, N. 3, P. 339–349, 2016. Available In: Https://Doi.Org/10.1080/10408398.2012.761950. Access In: 27 Jan.2024
- [13] Astolfi ML, Marconi E, Protano C, Canepari S (2020). Comparative Elemental Analysis Of Dairy Milk And Plant-Based Milk Alternatives. Food Control, V. 116, P. 107327. Available In: Https://Doi.Org/10.1016/J.Foodcont.2020.107327. Access In: 23 Mar. 2024
- [14] Milkpoint, Mercado De Bebidas Vegetais Cresce A Dois Dígitos No Brasil (2019). Fonte: Euromonitor Internacional. Https://Www.Milkpoint.Com.Br/Noticias-E-Mercado/Giro-Noticias/Com-Excecao-Das-De-Soja-Mercado-De-Bebidas-Vegetais-Cresce-A-Dois-Digitos-No-Brasil-211516/#
- [15] Junior MSS, Bassinello PZ, Caliari M, Velasco P, Reis Rcdos, Carvalho Wtde (2010). Bebidas Saborizadas Obtidas De Extrato De Quirera De Arroz, De Arroz Integral E De Soja. Ciênc. Agrotec., Lavras, V. 34, N. 2, P. 407-413, Mar./Abr. 2010. Available In: Https://Ainfo.Cnptia.Embrapa.Br/Digital/Bitstream/Item/220029/1/Cien-Agrotec-2010.Pdf. Access In: 10 Fev. 2023
- [16] Costa KKFD, Júnior MSS, Rosa SIR, Caliari M, Pimentel TC (2017). Changes Of Probiotic Fermented Drink Obtained From Soy And Ri Ce Byproducts During Cold Storage., V. 78, P. 23-30, 2017. Elsevier. Available In: Http://Dx.Doi.Org/10.1016/J.Lwt.2016. Access In: 28 Mar. 2024
- [17] Fonseca RC, Siqueira KF, Araújo FIRO (2016). Elaboração E Caracterização Físico-Química De Bebida Vegetal De Diferentes Tipos De Arroz (Integral Parboilizado E Quirera). Revista Processos Químicos, P. 167-172, Jul. Available In: Https://Doi.Org/10.19142/Rpq.V10i20.362. Access Em: 12 Abr. 2024
- [18] Gong ES, Luo SJ, Li T, Liu CM, Zhang GW, Chen J, Liu RH (2016). Phytochemical Profiles And Antioxidant Activity Of Brown Rice Varieties. Food Chemistry, 227, P432–443. Https://Doi.Org/10.1016/J.Foodchem.2017.01.093
- [19] Sethi S, Tyagi SK, Anurag RK (2016). Plant-Based Milk Alternatives An Emerging Segment Of Functional Beverages: A Review. Journal Of Food Science And Technology. V.53, N. 9, P. 3408-3423. Available In:
- Https://Www.Ncbi.Nlm.Nih.Gov/Pmc/Articles/PMC5069255/. Access In: 16 Jan. 2024
- [20] Carvalho WT De, Reis RC Dos, Velasco P, Soares Júnior MS, Bassinello PZ, Caliari M (2011). Características Físico-Químicas De Extratos De Arroz Integral, Quirera De Arroz E Soja. Pesq. Agropec. Trop. [Internet].[Citado 11º De Novembro De 2024];41(3):422-9. Available In: Https://Revistas.Ufg.Br/Pat/Article/View/9885
- [21] Rosa FC Da, MAG, Duartea FA, Floresa EM De M, Hanzela FB, Vaza AS, Pozebonc D, Dresslera VL (2019). Arsenic Speciation Analysis In Rice Milk Using LC-ICP-MS. Food Chemistry: X, V. 2, P. 100028, 30 Jun.
- [22] Silva JGS, Rebellato AP, Caramês ET Dos S, Greiner R, Pallone JAL (2020). In Vitro Digestion Effect On Mineral Bioaccessibility And Antioxidant Bioactive Compounds Of Plant-Based Beverages. Food Research International, 130, 108993. Https://Doi.Org/10.1016/J. Foodres. 2020.108993
- [23] Bhargava A, Shukla S, Ohri D (2006). Chenopodium Quinoa: An Indian Perspective. Journal Industrial Crops And Products, V.23, P.73-87. Available In: Https://Doi.Org/10.1016/J.Indcro Op.2005.04.002. Access Em: 15 Mar. 2024
- [24] Maradini Filho AM, Pirozi MR, Borges JTS, Sant'ana HMP, Chaves JBP, Coimbra JSR (2017). Quinoa: Nutritional, Functional, And Antinutritional Aspects. Food Science And Nutrition, V. 57, N.8, P. 1-5. Available
- In: Https://Doi.Org/10.1080/10408398.2014.1001811. Access In: 13 Mar. 2024
 Edwards M (2007). Quinoa: Containing Beverages And Methods Of Manufacture. United States Patent Application Publication, Ohio, P. 1-4. Nov. Available In: Https://Patents.Google.Com /Patent/US20070264416A1/En. Access In: 12 Abri, 2024.
- [26] Schmidt D (2021). Quinoa E Amaranto: Aspectos Gerais, Hábito De Compra E Consumo E Cinética De Hidratação Dos Grãos.
 2021. Dissertação (Mestrado Em Agroecologia E Desenvolvimento Rural) Universidade Federal De São Carlos. Araras-SP. Available In: Https://Repositorio.Ufscar.Br/Handle/Ufscar/14300. Acess In: 17 Jan.2024
- [27] Motta, CAFA Da (2016). Pseudocereais Como Ingredientes De Formulações Destinadas A Uma Alimentação Especial. Tese (Doutorado Em Nutrição Clínica) – Faculdade De Ciências Da Nutrição E Alimentação Da Universidade Do Porto, Porto. Available

In: Https://Repositorio-Aberto.Up.Pt/Bitstream/10216/82600/2/114621.Pdf. Access In: 11 Abr. 2023

- [28] Oliveira DM, Virginio GV, Bezerra NM. Obtenção Do Extrato De Arroz Gaseificado Saborizado Com Tamarindo. Revista Tecnológica, [S.L.], V. 29, N. 2, P. 415-420. Available In: Http://Dx.Doi.Org/10.4025/Revtecnol.V29i2.51896. Acess In: 11 Jan.2023
- [29] Brandão HCADNT De M, Brandão, WAPLNT De M, Mendonça SNTG De, Felsner ML (2021). Bebida Fermentada Probiótica De Extrato De Arroz: Uma Alternativa Alimentar Aos Intolerantes À Lactose E Aos Alérgicos Às Proteínas Do Leite Bovino E Da Soja. Brazilian Journal Of Food Technology, 24, E2020119. Https://Doi.Org/10.1590/1981-6723.11920
- [30] Ial. Instituto Adolfo Lutz. Normas Analíticas Do Instituto Adolfo Lutz. Métodos Físico-Químicos Para Análises De Alimentos. 4^a Ed. (1^a Edição Digital), 2008. 1020 P.
- [31] Aoac (1992) Association Of Official Analytical Chemistry. Official Methods Of Analysis Of The Association Of Official Analytical Chemistry. 12th Ed. Washington. 1015 P.
- [32] Silva N Da, Junqueira VCA, Silveira Nfdea, Taniwaki MH, Gomes RAR, Okazaki MM (2007). Manual De Métodos De Análise Microbiológica Em Alimentos. São Paulo: Blucher, 552 P.
- [33] Brasil (2022). Ministério Da Saúde. Nacional De Vigilância Sanitária ANVISA. Instrução Normativa IN Nº 161, De 1º De Julho De 2022. Estabelece Os Padrões Microbiológicos Dos Alimentos. Diário Oficial Da União, Brasília. Edição:126. Seção: 1. Página: 235 – 238
- [34] Ferreira DF (2011). Sisvar: A Computer Statistical Analysis System. Ciência E Agrotecnologia, Lavras, V. 35, N.6, P. 1039-1042. Available In: Https://Doi.Org/10.1590/S1413-70542011000600001. Access In 18 Fev. 2024.

- [35] Hommer O (2001). Harper DAT, RYAN P.D. PAST: Paleontological Statistics Software Package For Education And Data Analysis. Paleontol. Elet. 4(1):9.
- [36] Schneider BG (2016). Avaliação De Volume De Absorção De Água Em Relação Ao Tempo De Hidratação E Rendimento Pós-Cocção Em Quinoa (Chenopodium Quinoa). XXVIII Salão De Iniciação Científica. UFRGS, Porto Alegre. Http://Hdl.Handle.Net/10183/155824
- [37] Bento RS, Scapim MRS, Ambrosio-Ugri MCB (2012). Desenvolvimento E Caracterização De Bebida Achocolatada À Base De Extrato Hidrossolúvel De Quinoa E De Arroz. Rev Inst Adolfo Lutz. São Paulo; 71(2):317-23.
- [38] Ordóñez SAP (2011). Elaboración De Leche De Quinua (Chenopodium Quinoa, Willd) [Projeto Para Conclusão De Curso]. Quito: Escuela Politécnica Nacional.
- [39] Bicudo MOP, Vasques E De C, Zuim DR, Candido LMB (2012). Elaboração E Caracterização De Bebida Fermentada À Base De Extrato Hidrossolúvel De Quinoa Com Polpa De Frutas B CEPPA, Curitiba, V. 30, N. 1, P. 19-26.
- [40] Silva EP, Becker FS, Silva FA, Soares Júnior MS, Caliari M, Damiani C (2015). Bebidas Mistas De Extratos De Arroz Com Maracujá E Mamão. Rev Inst Adolfo Lutz. São Paulo, 2015;74(1):49-56.
- [41] United States Department Of Agriculture (USDA). Dietary Reference Intakes: Macronutrientes. [Acesso 2011 Jun 19.] Available In:

[Http://Fnic.Nal.Usda.Gov/Nal_Display/Index Php?Info_Center=4&Tax_Level=2. &Tax_Subject=256&Topic_Id=1342].

[42] The National Academies Press (NAP). Dietary Reference Intakes For Energy, Carbohydrate, Fiber, Fat, Fatty Acids, Cholesterol, Protein, And Amino Acids (2002/2005). [Acesso 2011 Jun 19]. Available In:

[Http://Www. Iom.Edu/Global/News%20Announcements/~/Media/ C5CD2DD7840544979A549EC47E56A02B.Ashx].

[43] Abdi H, Williams LJ(2010). Principal Component Analysis. Wiley Interdisciplinary Reviews: Computational Statistics, 2(4), 433-459.