HDL Design for Exa Hertz Clock based 2e²³-1 Exa Bits Per Second (Ebps) PRBS Design for Ultra High Speed Applications/Products

P.N.V.M Sastry¹, Dr.D.N.Rao², Dr.S.Vathsal³

¹(Professor &Dean-Real Time It Eda Software Mnc Industry & R&D Cell & Ece ,J.B.R.E.C, India) ²(Former Principal –J.B.R.E.C & Professor & Head -Ece ,Dean R&D, J.B.I.E.T, India) ³(Former Dean R&D – J.B.I.E.T & Professor – Eee, I.A.R.E, India)

Abstract: The Design is mainly Intended for HDL Design for Exa Hertz Clock based $2e^{23}$ -1 Exa Bits Per Second (Ebps) PRBS Design for Ultra High Speed Applications/Products the estimation of HIGH Speed in terms

of Ebps(Exa Bits Per Second) Data Rate for $2e^{23}$ -1 Tapped PRBS Design Pattern Sequence. The Exa Bits Per Second Data Baud rate Speed estimated by Synchronization with Exa Hertz Clock (2^{50} Clock Cycle Periodic time for 1 Exa Hertz Clock frequency) The Exa Hertz E.B.P.S $2e^{23}$ -1PRBS is Designed by using LFSR Linear Feed Back Shift Register & XOR Gate with Specific Tapping Points(18 and 23) as per CCITT ITU Standards and this design block Purely Synchronized with Exa Hertz Clock. RTL Design Architecture Implemented by using VHDL &/ Verilog HDL, Programming & Debugging Done by using Spartan III FPGA Kit. Transmission done through this carrier frequency. Propagation Carrier Done either Serially / Parallel lines I/O in FPGA.

Keywords: CCITT – Consulting Committee for International Telegraph & Telecom, ITU – International Telecom Unit, LFSR-Linear Feedback Shift Register, PRBS-Pseudo Random Binary Sequence, RTL- Register Transfer Level, , VHDL- Very High Speed Integrated Circuit Hardware Description Language.

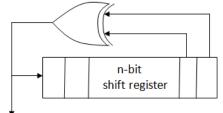
I. Introduction

In Modern Hi-tech Communication Engineering-world, High Speed based Portable Communication System Hardware & Software Products Came to the market, speed is an important factor and is in terms of Giga bits per second for all Hi-tech Real time Smart Computing Portable wireless Communication System Software products like Cloud Computing ,wireless Internet Data Packets Transceivers Computing, Tablets, Pocket Mobile Multimedia Systems, Note Book Computers, Wireless Routers, NOCs, Network Cards /Racks, WiFI, GiFi, Wimax, GPS, G SM, QCDMA Tranceivers. For that purpose ,I Designed Exa Bits Per Second, Exa Bits Per Second High Speed PRBS is Pseudo Random Binary Sequence Frequency Generators, Generate & Received Random Frequency Data in the form of Random frequency numbers of different speed w.r.t specific data tapping sequence points for both signal & carrier wave generation. PRBS Generators, Receivers, Transceivers Designed for Hi-Fi Wireless Internet Data Packets Computing and Cloud Computing etc. Transmission, Reception of Data is in the RANDOM Sense, This PRBS Generator, Receiver is Designed for Identification property of Different Tapped PRBS Sequences like 7,10,15,23,31 at a Clock carrier-frequencyspeed of Tbps(Exa Bits Per Second) .The Length of PRBS sequence is 2^L -1. 2^L -1 times repeated the sequences. this is mainly suit for

Second) The Length of PRBS sequence is 2²⁻¹. 2²⁻¹ times repeated the sequences, this is mainly suit for multiple users to transmit and received data in accurate time for very long distance communications like GPS Data Acquisition, G.S.M-Communication Systems, WiFI, GiFI, LTE, Wireless O.F.D.M.A,C.D.M.A,

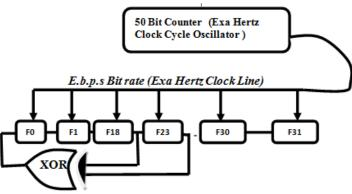
Q.C.D.M.A Computing, wireless internet computing, cloud computing etc because of Ultra High speed Communication Rate in terms G.b.p.s, T.b.p.s, P.b.p.s, Ebps. All these PRBS LFSR Sequences are designed by tapping different points according to ITU O.150, O.151,O.152 Standards. This PRBS Design Consists of Multiplexer, PRBS Registers of different tapped sequence points, Clock Frequency Generators of Ebps Speed. The Advantages of these PRBS Generators having In Built Checkers, Bit Error Rate Detection & Correction by using PRBS Checkers. these are simply Linear Polynomial Checkers & CRC.

1.1 Fibonacci (Many To One) Realization of Lfsr



Fig(1). Fibonacci (many-to-one) realization of LFSR with minimum number of taps and XOR gate in its feedback

II. 2e²³-1 E.B.P.S - PRBS DESIGN

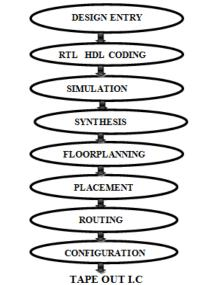


Fig(2). Exa Hertz Clock (E.b.p.s) 2e²³-1 PRBS Design

1.2 Description:

The Exa Hertz Clock (E.b.p.s) $2e^{23}$ -1 P.R.B.S A.S.I.C Design Consists of 32 Bit L.F.S.R and Tapping Points 18 and 23 are Feed back to the Input of XOR Gate and the Output of XOR gate is connected to the input of 32 Bit L.F.S.R(Linear Feedback Shift Register) ,the 32 Bit L.F.S.R Designed by using 32 1 Bit D Type Flip Flop Delay Elements , shift the Data Bits through 32 Bit L.F.S.R , the maximum length of the Seed Word Pattern sequences generated is $2e^{23}$ -1 . the P.R.B.S is Purely Synchronized with Exa Hertz Clock Cycle and the Baud Rate speed Generated by the Exa Hertz clock is E.b.p.s (Exa Bits Per Second) Rate .the Exa Hertz Clock Oscillator is Designed by using 50 Bit Exa Hertz Clock Cycle Period and other of half of 2^{50} for One Exa Hertz negative Clock Cycle. The Significance of Tapping is for Generation of High Speed Carrier wave Frequencies in terms of Multiple Giga Hertz at Exa Hertz Clock Frequency and the speed of Clock is Exa Bits Per Second and The Data transmission speed is in terms Exa Bits Per Second , it is purely synchronized with Exa Hertz Clock. Design Implementation Done through SPARTAN III FPGA and Software Coding Development Done by Verilog HDL and VHDL and Test Benches Code also written in same Verilog HDL and VHDL. Software Process flow Implementation Done by Xilinx ISE Process Design and Implementation.

III. Software – V.L.S.I I.C Design Flow



Fig(3).VLSI Design Flow Chart 2e²³-1 E.b.p.s P.R.B.S A.S.I.C I.P CORE

1.3 Description.

The Design Process and Implementation Done by the above V.L.S.I Software Design Flow Chart Phases. It Consists Design Entry Specifications, R.T.L H.D.L Coding (V.H.D.L and Verilog H.D.L) and R.T.L Logic Simulation and R.T.L Synthesis and Floor planning, Placement and Routing of 2e²³-1 E.b.p.s P.R.B.S A.S.I.C I.P CORE Implementation Done by Xilinx FPGA Synthesis Software (X.S.T)

Tri Triabi B Tupping Trequency Tuble									
PRBS	STANDARD	SUGGESTED DATA RATE(Kilo	FEED BACK TAP						
TYPE		Bits Per Second)							
2 ⁷ -1	ITU-T 0.150	14.4	7,6						
2^{10} -1	ITU-T 0.150	64	10,3						
2 ¹⁵ -1	ITU-T 0.150	1544, 2048, 6312, 8448, 32064,	14,15						
		44736							
2^{23} -1	ITU-T O.150	34368, 44736, 139264	18,23						
2 ³¹ -1	ITU-T 0.150		28,31						
2 ⁴⁸ -1	ITU-T O.150/151/152		48,42						
2 ⁵² -1	ITU-T O.150/151/152		52,47						
2^{63} -1	ITU-T O.150/151/152/153		48,63						

IV. P.R.B. S Tapping Frequency Table

Table(1). PRBS Tapping Frequency Design

V. F.P.G.A Software Design Flow Reports Of 2e23-1 E.b.p.s P.R.B.S A.S.I.C DESIGN

5.1 2e²³-1 Exa Hertz Clock (Ebps) PRBS DESIGN RTL BLOCK

reset	■\$	
Properties of Instance Ead/PIDScent		
Properties of Instance Earliest Steel		
Properties of Instance Ead/PIDScent		
Properties of Instance Earliest Steel		
Properties of Instance Ead/PIDScent		
Properties of Instance Earliest Steel		
Properties of Instance Examples to an instance Examples to an instance	Exaclock PRBSout(31:0)	
Design Dijects of Top Level Symbol Samah Varee ExaMPLIDSSen		
Design Dijects of Top Level Symbol Samah Varee ExaMPLIDSSen		
Design Dijects of Top Level Symbol Samah Varee ExaMPLIDSSen		
Design Dijects of Top Level Symbol Samah Varee ExaMPLIDSSen	recet	
Top Level Symbol Examples on Evaluation of E	leset	
Top Level Symbol Examples on Evaluation of E		
Top Level Symbol Examples on Evaluation of E		
Top Level Symbol ExaPRBSSeg		
Top Level Symbol Examples on Evaluation of E		
Top Level Symbol ExaPRBSSeg		
Instances Pins Signals Name Value		
	Indances Pro Signals Name Value	
	Le III Vew by Category III View by Name	
1220,172 8 Kins - 15E - Ci Mins 24 E-off-R55eg nov 39 Black [Compatibility M 39 ADVANCED 17-1/3W		

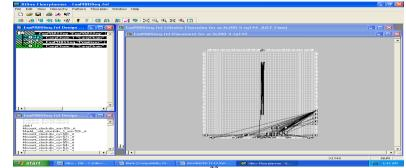
Fig(4). R.T.L Design Block 2e²³-1 Exa Hertz Clock (E.b.p.s) P.R.B.S A.S.I.C

5.2 RTL Schematic 2e²³-1 Exa Hertz Clock (E.b.p.s) P.R.B.S A.S.I.C

ExaPRBSSeq.ngr					
ile Edit View Window					
📓 😓 😹 🗈 🛍 🗠 🕬 📣 🔎 🔎 🕽	< 🗶 🔎 🖬 💽 🎝 🗠 <	ንድስ ଲା 🔀 🔛 🖓 🛝 /	🐁 🗊 🔝 隘 📭 🗠 🗠 🖄	* 😯 🗂	
COUNT			FI	DC	
D (L.R) G (19.6)		FC	, <u> </u>		
		p			
				24	
	A12.5				
	+				
	Propert				
C Design Objects of ExaPRBSSeq				No object is	selected
Instances	Pins	Signals		Name Vak	10
View by Categoly 🔛 View by Name					from tonal
Start Start	👷 ExaPRBSSeq.ngr	🗐 Blank [Compatibility M	advanced IT-IJ-SW		[1992,1036]
and a state of the	Tel research and under	and the second s			

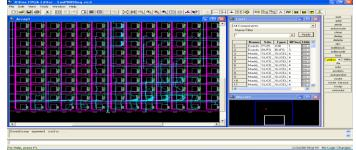
Fig(5). R.T.L Schematic Block 2e²³-1 Exa Hertz Clock (E.b.p.s) P.R.B.S A.S.I.C

5.3 F.P.G.A PLACED DESIGN REPORT -2e²³-1 Exa Hertz Clock P.R.B.S A.S.I.C

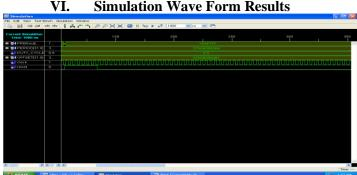


Fig(6). F.P.G.A PLACED DESIGN - 2e²³-1 Exa Hertz Clock P.R.B.S

5.4 F.P.G. A Routed Design 2e²³-1 E.b.p.s P.R.B.S A.S.I.C DESIGN ROUTED Report



Fig(7). 2e²³-1 Ebps PRBS A.S.I.C DESIGN ROUTED Report



Fig(8). 2e²³-1 E.b.p.s PRBS A.S.I.C Simulation wave form Results

VII. Conclusion

2e²³-1 Exa Hertz Clock Based (Ebps Baud Rate Cycle Speed) PRBS A.S.I.C DESIGN for High Speed Random Carrier Frequency Generator for Ultra High Speed Wireless Communication Engineering Products

M.S(E.C.E)(A.U), M.Tech(E.C.E)., (PhD)-ECE(JNTUH), PG Dip.VLSI(I.S.O.U.K, B'lore)



Prof.P.N.V.M Sastry Currently working with a Capacity of Dean- I.T E.D.A Software Industry CELL & R&D CELL & ECE DEPARTMENT, He Did Master Degree In Science- M.S Electronics, Under Department Of Sciences, College Of Science & Technology AU -1998.Did PG Diploma In V.L.S.I Design ,I.S.O.U.K.A.S Certified From V3 Logic Pvt Ltd, Bangalore-2001, Did M.Tech (ECE) From I.A.S.E Deemed University-2005. Currently Pursuing (Ph.D)-E.C.E(V.L.S.I) , J.N.T.U Hyderabad -2012 , Over Past 17 years of Rich Professional Experience with Reputed IT Software Industrial MNC's, Corporate -CYIENT (INFOTECH),

ISITECH as a world top keen IT Industrial Software Specialist – World Top Software Engineering Team Leader(Level 6) Eng-Eng- HCM Electronics Vertical & Sr. Program Manager -EDS,BT,NON BT Embedded Software ,Avionics & Automotive Hi-tech Software Engineering Verticals & Departments & I/C M.F.G Hi-tech Eng.Software Vertical, Program Lead – Embedded & VLSI & Engineering Delivery Manager - IT Semiconductor Software Engineering Vertical .at ISiTECH , also worked with Govt R&D, Industrial Organizations, Academic Institutions of Comparative Designations & Rolls . His Areas Of Interest are V.L.S.I – V.H.D.L. Veirilog H.D.L. A.S.I.C. F.P.G.A & Embedded Software Product Architectures Design & Coding Development .He mentored & Architecting Various Real Time, R&D, Industrial Projects/Products related to VLSI & Embedded System Software & Hardware.. His Key Achievements are Participated Various Top Class International IT MNC Delegates Board Meetings, I.T Software M.N.C Board Meetings(Tier1/2 Level MRM-V.P,C.O.O Level), Guided R&D ,Industrial, Academic Projects /Products -VLSI-ASIC,FPGA & Embedded & Embedded, V.L.S.I Software Project &/ Program Management & Also Coordinated Various In House & External IT Project Workshops & Trainings At CYIENT(INFOTECH) as a Program Manager & I/C- MFG Eng Software Vertical and Dept. Under Sr.Vice President Mr.Jagan Mohan Venneti , Also Participated Various National R&D Workshops, FESTS, FDP's &Seminars. Recently He Published Various 41 International Journals of Reputed Journals and Conferences also Certified Conference Chairs - ,I.T.C. I.D.E.S- MC GRAWHILL EDUCATION-Chennai & I.E.E.E -C.S.N.T.- Gwalior & Best Paper Award On behalf of Exa Hertz Wi-Fi Router A.S.I.C Paper at I.S.S.R.D-I.C.S.C.D SANDIEGO, U.S.A., Accepted Journal at High Reputed Journal - Mitteilungen Klosternburg Weiner Strasse, AUSTRIA, Europe etc.), and also J.M.E.S.T - Germany . Judge for Various Paper Presentations like IEEE-CBIT , JBREC Conferences

,Workshops etc. Recently Invited me as a Reviewer of IEEE TENCON-16, Singapore.

Dr. D.N Rao B.Tech, M.E, Ph.D, earlier principal of JBREC, Hyderabad. And Professor & HOD JBIET , His



carrier spans nearly three decades in the field of teaching, administration,R&D, and other diversified in-depth experience in academics and administration. He has actively involved in organizing various conferences and workshops. He has published over 11 international journal papers out of his research work. He presented more than 15 research papers at various national and international conferences. He is Currently approved reviewer of IASTED International journals and conferences from the year 2006. He is also guiding the projects of PG/Ph.D students of various universities

Dr.Vathsal Currently working as a Professor & Dean- R&D & EEE,JBIET,He Obtained PhD from I.I.S.C,Bangalore,also Did Post Doctoral Research in DFVLR,Germany and NASA Goddard Space Flight Centre,USA,and also he worked with keen Designations Scientist E,F,G from Reputed Govt R&D Industry Organizations over past years and closely worked with Dr.A.P.J Abdul Kalam He Published lot of various national, international journals & conferences, He guiding 5 PhD Students from Various universities. He Got Prestigious awarded as a Noble Son of India.