# **Automated State Detection Algorithm for Identifying Emergency Events in Web Resources**

## A.Sathish<sup>1</sup>, S.Ravimaran<sup>2</sup>, S.Jerald Nirmal Kumar<sup>3</sup>

1Research Scholar, Anna University, Chennai (<u>sathishroever05@gmail.com</u>)
2Principal, M.A.M College of Engineering, Trichy. (<u>principalmamce@mamce.org</u>)
3Research Scholar, Anna University, Chennai. (<u>jeraldcse@gmail.com</u>)
2Research Scholar, Anna University, Chennai (<u>sathishroever05@gmail.com</u>,
3Principal, M.A.M College of Engineering, Trichy. (principalmamce@mamce.org,

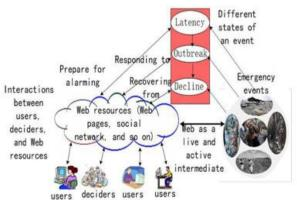
Abstract: A crisis occasion is an abrupt, pressing, generally unforeseen episode or event that requires a quick response or help for crisis circumstances, which assumes an undeniably critical job in the worldwide economy and in our day-by-day lives. As of late, the web is turning into an imperative occasion data supplier and storehouse because of its continuous, open, and dynamic highlights. In this paper, web assets based states recognizing calculation of an occasion is created to tell the general population of a crisis occasion unmistakably and help the social gathering or government process the crisis occasions adequately. The connection among web and crisis occasions is first presented, which is the establishment of utilizing web assets to identify the highly sensitive situation occasions imaged on the web. Second, five worldly highlights of crisis occasions are created to give the premise to state discovery. Moreover, the episode control and the vacillation control are displayed to incorporate the above fleeting highlights for estimating the diverse conditions of a crisis occasion. Utilizing these two powers, a programmed state distinguishing calculation for crisis Occasions is proposed. What's more, heuristic guidelines for recognizing the highly sensitive situations occasion on the web are talked about. Our assessments utilizing true informational indexes exhibit the utility of the proposed calculation, as far as execution and adequacy in the examination of crisis occasions.

**Keywords:** Events; emergency management; automatic states detection; web mining.

## I. Introduction

No nation, framework, or individual is resistant from crisis occasions [1]. A crisis occasion is a sudden, true, consistently unexpected scene or event that requires a short response or help for the crisis looked by gettogether (e.g.the undertakings) or beneficiaries of open help [2]. For instance, in 2001, the "September 11 strike" caused practically 3,000 passings and its general effect proceeds with straight up 'til the present time. In 2003, "Over the top Acute Respiratory Syndrome (SARS)" spread from Hong Kong to dirty people in 37 nations, which acknowledged 8,422 cases and 916 passings around the world (10.9% misfortune) as per the World Health Organization [3]. In 2008, the "Remarkable Sichuan Earthquake" in China was a savage seismic tremor executing an ordinary 68,000 individuals. In this way, how to plan for, react to, and recoup from such crisis occasions is fundamental.

An apparent choice for setting up an emergency event is to analyze its related information. As a result of the commonness of the web, most emergency events are represented as web resources. Especially, with the progression of the online life, people can get/post progressively more information about emergency events from/to the web in (close) steady. In our view, using related web resources for examine emergency events has three central focuses.



DOI: 10.9790/4200-10030611 www.iosrjournals.org 6 | Page

**Figure. 1**. The illustration of different periods of an event imaged on the web.

Fig. 1 portrays the basic states of an emergency event, in which, the web is seen as a live and dynamic media which gives the affiliation interface among the web customers, the information with respect to an emergency event imaged on the web, and the threebasic states (i.e., inaction state, scene state, and abatement state). In the dormant express, the amount of related site pages is low; customers generally do some balancing activity in this state. In the erupt state, people by and large undertaking to sidestep the emergency event since it may make genuine destruction people. Get-togethers or governments should respond to and diminish the effect of an emergency event. In the diminishing state, people ordinarily grasp some work to recover from the emergency event.

A characteristic system for recognizing different states of an event is using counts from time course of action data mining, for instance, division progressions [7]. In any case, the emergency event states ID count should consider the startling changes especially the dynamic part. Unfortunately, current time series—put together division propels don't focus with respect to this issue. This is the gap that this paper hopes to address.

In this paper, a computation is proposed for the states distinguishing proof of emergency events imaged on the web. Regardless, web crawlers assemble the related resources including webpage pages, watchwords of an emergency event. Second, the erupt control and the difference force of an emergency event in timestamp t are enlisted. In light of the distinctive transient characteristics, differing states of an emergency event are recognized. The rest of the paper is dealt with as seeks after. In the accompanying fragment, the related work is discussed. Territory 3 charts the issue plan. Section 4 looks at the computations for structure the transitory features of an emergency event imaged on the web. The states revelation estimations for emergency event are shown in Section 5. Examinations on veritable emergency events have been coordinated, which are discussed in Section 6. The last portion wraps up our work.

## II. Related Work

The proposed states acknowledgment issue resembles the investigation on Topic Detection and Tracking (TDT). Diverse strategies have been proposed to supervise news stories, spot news events, and track the strategy of events [8, 9, 10, 11, 24, 25]. Generally, the TDT approach creates a dynamic structure of an event, which goes for gathering related news into it. All in all, TDT headways attempt to perceive or assemble news stories into these events, without focusing on or translating the unexpected, sincere, and astounding features of emergency events [12, 36]. Since event progression developments resemble the emergency event states recognizable proof, we will demonstrate some related work.

Event headway proposed by Makkonen [13] is a subtopic of subject recognizable proof and following. In his examination, two judgments are accomplished: (1) a unique event may incite a couple of various events; and (2) the events close to the begin may have more effect on the events coming after than the events at the later time. Makkonen used ontologies to measure the similarity of events. In any case, these ontologies are difficult to get, which makes the strive to be used direct. Mei [14] examined theme improvement, which resembles event headway. He proposed a common model disclosure procedure dependent on timestamps of the substance streams. The point of each break is recognized, and the headway of theme between dynamic intervals is isolated. Nevertheless, the proposed system does not consider the different states of an event, which may influence its result. Wei [15] proposed an event improvement plan exposure technique which perceives event scenes together with their common associations. An event scene is portrayed as a stage or sub-event of an event. The above examination changes from this paper: their examination deals with an event and their event scenes, while our work handles the unmistakable exceedingly touchy circumstances events imaged on the web.

From that point, Yang [16] expected to find occasion movement graphs from news corpora. The proposed occasion movement graph is utilized to exhibit the key structure of the occasions. The proposed methodology utilizes the occasion timestamp, occasion content likeness, transient vicinity, and site pages development area to exhibit the occasion headway affiliations. Beginning late, Jo [17] proposed a framework to find the improvement of subjects (i.e., occasions) after some time in a period stamp annal total. He tried to get the topology of point movement that is trademark in a given corpus. He bore witness to that the topology of the point movement found by his procedure is especially rich and passes on solid data on how the corpus has made after some time. Earle et al. [31] contemplated the use of Twitter for seismic tremor region and mapping the influenced district by utilizing the tweets conveyed after the 30 March 2009 Morgan Hill, California, shake. So also, Crooks et al. [32] analyzed, the spatial and brief highlights of a 5.8 size shiver, which happened on the East Coast of the United States (US) on August 23, 2011 utilizing Twitter messages. These messages are viewed as a cream sort of a dispersed sensor framework that considers the obvious confirmation and requirement of the effect zone of the tremor. Sakaki et al. [33] investigated shiver related messages on Twitter persistently and proposed an estimation to perceive an occasion utilizing tweets. To assess the parts and movement of online frameworks in social relationship in light of crisis occasions, Liu et al. [34] amassed three datasets from Twitter in a matter of seconds when the 2011 tremor and wave in Japan. Esposito et al. study the accessible sythesis and

practice on emergency data structures [40]. In requesting to see and delineate the relentless urban crisis occasion, the 5W (What, Where, When, Who, and Why) show is proposed by Xu [26, 30]. This is really like the idea basic motorized quantifiable examinations [37, 38]. Xuan [27] proposed a structure to see the various disguised components of semantic shortcoming to the degree web occasions, and after that use these for website page recommendation. The essential thought is to consider a web occasion as a structure made out of various catchphrases, and the weakness of this watchword framework is identified with the vulnerability of the specific web occasion. Liu [28] inspected a Markov optional field based framework for finding the center semantics of occasion. This system makes the most of system arranged semantics for learning association relationship development and makes data point estimation for finding k repetition free messages as the center semantics of occasion. A straightforwardly supporting based burst tally of a urban crisis occasion is made so as to pass on data about the occasion unquestionably and to enable express to social gatherings or governments to process occasions tastefully [29].

Everything considered, the above strategies have been appeared to have exceptional execution for general occasions other than crisis occasions. The crisis occasions have dynamic, steady, multi-states, unexpected, and crushing features. In this paper, we consider the multi-states of an emergency event imaged on the web.

#### III. Problem Formulation

In this segment, we initially present some essential meanings of a crisis occasion. From that point onward, we present five critical transient highlights, which will be utilized in our states location calculation.

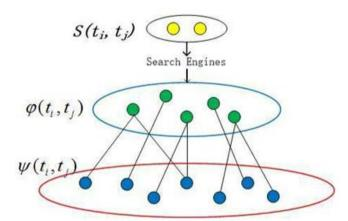
#### 3.1 Problem Formulation

To start with, we characterize a few documentations for the info and yield of a crisis occasion state identified by our calculation.

**Input**: Given an occasion e and a lot of related highlights (e.g., pages, occasion properties), the beginning timestamp

Yield: A k-period S of e spoken to by S {s1, s2,..., sk},

where si is a time of a crisis occasion. At the end of the day, there are period limits t1 ...tk. For the most part, te isequal to the present time.



To the best of our insight, the proposed crisis occasion states discovery issue is another issue that has not been tended to enough yet. The work on recognizing phases of occasions proposed by Leskovec et al. [35] just discovers advance stages and does not concentrate on the different highlights of every one of the stages. The proposed methodology first portions the distinctive stages and afterward identifies the properties of the stages.

## 3.2 Basic Temporal Features of an Emergency Event

The wellsprings of fleeting highlights of a crisis occasion comprise of two perspectives, in particular: client arranged information and substance situated information. Google Trends utilizes the quantity of client seeking times to process the hotness of an occasion as for time. In this, we additionally consider content-arranged information.

- (1) Content-situated information can be gotten effectively. Web crawler gives related interface to download web assets.
- (2) Sometimes, client situated information is given later than the real event time of an occasion. At the point when a client thinks around a crisis occasion, it might have happened some days/hours sooner.

DOI: 10.9790/4200-10030611 www.iosrjournals.org 8 | Page

In this area, we present five essential worldly highlights including: 1) the quantity of expanded site pages, 2) the quantity of expanded catchphrases, 3) the dissemination of watchwords on website pages, 4) the related relations of catchphrases, and 5) the similitudes of site pages. Further insights concerning these highlights can be gotten from the work examined in [29].

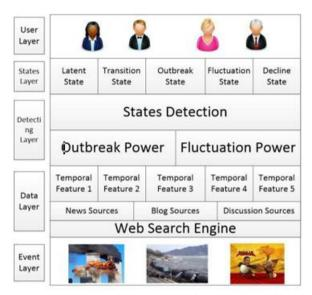


Fig. 3. The illustration of the proposed computation algorithm for detecting different states of emergency event.

#### 3.3. Essential States of an Emergency Event

A crisis occasion has distinctive states. For instance, toward the starting, an occasion might be in an inactive state. The quantity of site pages referencing the occasion might be low, and just a couple of individuals or media may concentrate on it. At the point when some achievement occasion or a particular activity occurs and is posted on the principle sites as feature news, an occasion might be in a flare-up state. At this state, many website pages or recordings talk about the occasion on a vast scale. Obviously, finally, an occasion might be in a decay state. The quantity of pages talking about it might drop low once more. Along these lines, we give some essential meanings of the different conditions of a crisis occasion.

Definition 3. Idle state, LSeFor a crisis occasion e, the latent state LSe is the initial state of life course Le, which can change to an episode state when the occasion turns into an intriguing issue or a famous feature.

Definition 4. Decay state, DSe

For a crisis occasion e, the decay state DSe is the closure condition of life course Le , which implies the advancement of the occasion is finished.

Definition 5. Flare-up state, OSe

For a crisis occasion e, the flare-up state OSe is the prominent condition of the existence course Le, which is the center condition of an occasion and may change to a decay state when an occasion isn't well known once more.

The over three states are the fundamental conditions of a crisis occasion. From dormancy, through flare-up, to decrease, a crisis occasion encounters a real existence course from the earliest starting point as far as possible. Some extra states may likewise exist.

Definition 6. Change state, TSe

For a crisis occasion e, the change state TSe is the center condition of the existence course Le, which shows up amidst the life Course well after the beginning time.

The progress state has three distinct stages, in particular: expanding change state, diminishing change state, and stable change state. More often than not, the expanding progress state can be viewed as an extension between the inactive state and the episode state. The diminishing change state can be viewed as a scaffold between the episode state and the decay state. Now and again the steady progress state can be viewed as a scaffold between the expanding and diminishing state.

Definition 7. Change state, FSe

For a crisis occasion e, the change state FSe is the change condition of life course Le , which is not the same as the majority of the above states. Truth be told, the variance state can be viewed as an incorporation of a couple of progress states.

## IV. Experiments And Analysis

### 4.1. Data Sets

The occasions in our trials are separated from the Knowle system1. Knowle is a news occasion focal information the board framework. The center components of Knowle are news occasions on the web, which are connected by their semantic relations. In Chinese, the English articulating of "Knowle" is same to Chinese articulating of the "cicada". Knowle is a various leveled information framework, which has three distinct layers, in particular: the base layer (ideas), the center layer (assets), and the best layer (occasions). We select 50 occasions with around 450,000 site pages in our analyses from Knowle framework, including political occasions, mishap occasions, fiasco occasions, and psychological oppression occasions. Knowle gives the seed set, pages, and catchphrases of occasions. Table 2 demonstrates the insights of our test informational index. The subtleties of the Knowle framework can be found from our past work [39] From the experiment findings on the real data, we know that the proposed algorithm can detect different states of an event accurately. The information from the web can be integrated into computing outbreak power and fluctuation power. These two factors can be used to detect states of an emergency event. Besides the analysis of experimental results, some other interesting features can be gleaned from the analysis, which is discussed in the next section.

## V. Conclusion

One would never be completely arranged for a crisis occasion, and all nations, networks, and individuals are powerless against such occasions (for example fear monger assaults and catastrophic events, for example, shrubbery fire). A reasonable decision for handling a crisis occasion is to dissect its related data. Because of the prevalence of the web and the inescapability of Internet-associated customer gadgets (for example Android and iOS gadgets), most crisis occasions are accounted for as web assets (for example twitter and other online life channels).

In this paper, we proposed a novel calculation to recognize the distinctive highly sensitive situations occasions gave an account of the web. To begin with, the related assets including pages, watchwords of a crisis occasion are gathered utilizing web indexes. Second, the episode control and the variance intensity of a crisis occasion at various timestamps are figured. In light of the different fleeting qualities, distinctive conditions of a crisis occasion are detected. Future work will incorporate stretching out our way to deal with different applications, for example, hot news examination with the points of further approval and refinement (if important).

## References

- [1]. J. Makkonen. Investigation on event evolution in TDT. In Proceedings of the 2003 Conference of the North American Chapter of the Association for Computational Linguistics on Human Language, PP.43-48, 2003.
- [2]. C. Yang, X. Shi, and C. Wei. Discovering Event Evolution Graphs from News Corpora. IEEE Trans. on Systems, Man and Cybernetics—Part A: 39(4):850-863, 2009.
- [3]. J. Abonyi, B. Feil, S. Nemeth, and P. Arva. Modified Gath—Geva clustering for fuzzing segmentation of multivariate time-series. Fuzzy Sets and Systems, Data Mining, Special Issue 149:39-56, 2005.
- [4]. X. Wu, Y. Lu, Q. Peng, and C. Ngo. Mining Event Structures from Web Videos. IEEE Multimedia, 18(1):38-51, 2011.
- [5]. Q. He, K. Chang, E. Lim and A. Banerjee. Keep It Simple with Time: A Reexamination of Probabilistic Topic Detection Models. IEEE Transactions on Pattern Analysis and Machine Intelligence, 32(10):1795-1808, 2010.
- [6]. C. Sung and T. Kim Collaborative Modeling Process for Development of Domain-Specific Discrete Event Simulation Systems. IEEE Transactions on Systems, Man, and Cybernetics, Part C: Applications and Reviews, 42(4):532-546, 2012.
- [7]. J. Allan, G. Carbonell, G. Doddington, J. Yamron, and Y. Yang. Topic Detection and Tracking Pilot Study Final Report. In Proceedings of the Broadcast News Transcription and Understanding Workshop, 1998.
- [8]. J. Allan. Topic Detection and Tracking: Event-Based Information Organization. Norwell, MA: Kluwer, 2000.
- [9]. Q. Mei and C. Zhai. Discovering evolutionary theme patterns from text: An exploration of temporal text mining. In Proceedings of the eleventh ACM SIGKDD international conference on Knowledge discovery in data mining, pp.198-207, 2005.
- [10]. C. Wei and Y. Chang. Discovering event evolution patterns from document sequences. IEEE Transactions on Systems, Man and Cybernetics, Part A, 37(2):273–283, 2007.
- [11]. C. Yang and X. Shi. Discovering event evolution graphs from newswires. In Proceedings of the 15th international conference on World Wide Web, pp. 945-946, 2006.
- [12]. Y. Jo, C. Lagoze, C. Lee Giles. Detecting research topics via the correlation between graphs and texts. In Proceedings of the 13th ACM SIGKDD international conference on Knowledge discovery and data mining, pp. 370-379, 2007.
- [13]. R. Nallapati, A. Feng, F. Peng, and J. Allan. Event threading within news topics. In Proceedings of the thirteenth ACM international conference on Information and knowledge management, pp. 446-453, 2004.
- [14]. G. Salton and C. Buckley. Term-weighting approaches in automatic text retrieval. Information Processing & Management, 24(5):513-523, 1988.
- [15]. X. Jin, S. Spangler, R. Ma, and J. Han. Topic Initiator Detection on the World Wide Web. In Proceedings of the 19th international conference on World Wide Web, pp. 481-490, 2010.
- [16]. X. Yin, J. Han, and Philip S. Yu. Truth Discovery with Multiple Conflicting Information Providers on the Web. IEEE transaction on knowledge and data engineering, 20(6):796-808, 2008.
- [17]. E. Keogh, K. Chakrabarti, M. Pazzini, and S. Mehrotra. Dimensionality reduction for fast similarity search in large time series databases. Journal of Knowledge and information systems, 3(3), 2000.
- [18]. J. Himberg, K. Korpiaho, H. Mannila, J. Tikanmaki, and T. Toivonen. Time series segmentation for context recognition in mobile devices. In Proceedings of the 2001 IEEE International Conference on Data Mining, 2001.

- [19]. X. Luo, Z. Xu, J. Yu, and X. Chen. Building Association Link Network for Semantic Link on Web Resources. IEEE Transactions on Automation Science and Engineering, 8(3):482-494, 2011.
- [20]. P. Xiong, Y. Fan, and M. Zhou. Web Service Configuration Under Multiple Quality-of-Service Attributes. IEEE Transactions on Automation Science and Engineering, 6(2):311-4321, 2009.
- [21]. Z. Xu et al. Crowdsourcing based Description of Urban Emergency Events using Social Media Big Data. IEEE Transactions on Cloud Computing, 10.1109/TCC.2016.2517638.
- [22]. J. Xuan, X. Luo, G. Zhang, J. Lu, and Z. Xu. Uncertainty Analysis for the Keyword System of Web Events. IEEE Transactions on Systems, Man, and Cybernetics: Systems, 46(6): 829-842, 2016.
- [23]. W. Liu, X. Luo, Z. Gong, J. Xuan, N.M. Kou, and Z. Xu. Discovering the core semantics of event from social media. Future Generation Computer Systems, DOI:10.1016/j.future.2015.11.023.
- [24]. Z. Xu et al. Crowdsourcing based Social Media Data Analysis of Urban Emergency Events. MULTIMEDIA TOOLS AND APPLICATIONS,10.1007/s11042-015-2731-1.
- [25]. Z. Xu et al. Crowd Sensing of Urban Emergency Events based on Social Media Big Data. The 2014 IEEE International Conference on Big Data Science and Engineering, pp.605-610, 2015.
- [26]. P. Earle, M. Guy, R. Buckmaster, C. Ostrum, S. Horvath, A. Vaughan. OMG Earthquake! Can Twitter Improve Earthquake Response? Seismological Research Letters, 81(2):246-251, 2010.
- [27]. A. Crooks, A. Croitoru, A. Stefanidis and J. Radzikowski. #Earthquake: Twitter as a Distributed Sensor System. TRANSACTIONS IN GIS, 17(1):124–147, 2013.
- [28]. T. Sakaki, M. Okazaki, and Y. Matsuo. Tweet Analysis for Real-Time Event Detection and Earthquake Reporting System Development. IEEE TRANSACTIONS ON KNOWLEDGE AND DATA ENGINEERING, VOL. 25, NO. 4, APRIL 2013.
- [29]. X. Lu and C. Brelsford. Network Structure and Community Evolution on Twitter: Human Behavior Change in Response to the 2011 Japanese Earthquake and Tsunami. Scientific Reports, Article number: 6773 (2014).
- [30]. J. Yang, J. McAuley, J. Leskovec, P. LePendu, N. Shah. Finding progression stages in time-evolving event sequences. WWW 2014: 783-794.

DOI: 10.9790/4200-10030611 www.iosrjournals.org 11 | Page